

# **Drum Heaters Pail Heaters**

#### **PRO**<sup>™</sup> 5-Gallon Pail Heaters **Drum Heaters and**

- Heat the contents of steel, plastic or fiber drums
- Heaters are moisture and chemical resistant
- Heat a 55, 30 or 15-gallon drum
- Even heat a 5-gallon pail
- Melt or preheat process ingredients
- Control viscosity
- Promote dissolution
- Speed liquid flow

MADE

IN

USA

- Reduce residue in drum
- Speed chemical action
- Protect against freezing
- CE marked for sale in Europe


Morse flexible drum heaters provide a simple, effective and reliable way to heat the contents of your drums. A drum heater is available for almost any steel, plastic or fiber drum. . . even heaters for metal and plastic 5-gallon pails.

Heaters for metal drums have an adjustable thermostat for a control range of 50° to 425°F. Heaters for plastic and fiber drums have a 50° to 160°F thermostat.

Morse band drum heaters are made of tough, long lasting, fiberglass reinforced silicone rubber. They are easy to keep clean because few chemicals will stick to silicone rubber



To attach to your drum, simply wrap the drum heater around and attach the spring and hook arrangement. Because these heaters are pliable, they conform to the wall of the drum. Though quick to fasten, they assure thorough band contact for effective heat transfer through the drum wall to the material inside. They are more flexible than metal band heaters, and therefore able to conform to the drum's surface to transfer heat more effectively.



Tough fiberglass reinforced silicone rubber band is flexible, chemical resistant, and easy to keep clean. Heater band conforms to the drum surface, held in contact by spring tension. Heaters have a 4" (10.16 cm) wide with heating elements.

115V models have a 6 foot (183 cm) cord and plug for ordinary outlets. 230V models have a 6 foot cord. Install correct plug for your application.

### 115V and 230V Drum Heaters

Morse drum heaters provide heating power over a 4" wide band around your drum.

Drum Heaters for Steel Drum or Pail with 50° to 425°F thermostat

- 55-Gallon: 1500 watt
- 30-Gallon: 1000 watt
- 15-Gallon: 700 watt
- 5-Gallon: 550 watt

Drum Heaters for Plastic or Fiber Drum or Pail with 50° to 160° thermostat

- 55-Gallon: 300 watt
- 30-Gallon: 250 watt
- 15-Gallon: 200 watt
- 5-Gallon: 150 watt

Properly positioned below the content level of the drum, the drum heater provides uniform heat. Two or more drum heaters may be used on the same drum for faster warming.

#### **Typical Applications**

- Maintain liquid temperatures in water purification systems
- Keep resin at optimum temperature
- Control viscosity of chemical binder in sand casting mold operation
- Protect materials vulnerable to freeze damage

Adhesives	Lubricating oils
Asphalt/tar/creosote	Mastics
Brine	Mineral oil
Chemicals	Molasses
Chocolate	Paints
Corn syrup	Plastics
Fat/grease/lard	Resins
Fuel oils	Solvents (nonflammable)
Glycerine	Syrups
Glycol	Vegetable oils
Honey	Wax
Liquid sugar/dextrose/sucrose	Э

Note: Excessive heat may be harmful to some materials.

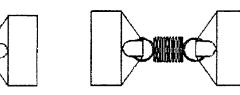
MORSE Mfg. Co., Inc. 727 West Manlius Street P.O. Box 518 Phone: (315) 437-8475 • Fax: (315) 437-1029 • Email: nicepeople@MORSEmfgco.com • Website: www.MORSEmfgco.com

East Syracuse, NY 13057-0518





# **Drum Heaters Pail Heaters**



### Easy to attach heater to drum

Simply wrap the heater around your drum and attach the spring and hook arrangement. Always clamp the drum heater around drum prior to plugging in.

## Estimate the time required to reach a set temperature

Step 1 - Subtract your drum's starting temperature from the desired temperature. This difference is the necessary "Temperature rise from ambient."

Step 2 - Find where the curve reaches the necessary RISE value and read the corresponding number of HOURS on the scale at bottom of the graph.

Example - You have 14 hours until the drum needs to be at 150° F (66° C). Its starting temperature is 30° F (-1° C). So you need to a RISE of 120° F (67° C).

The chart shows a RISE of little more than 70° F (39° C) at 14 hours using one drum heater. Use two 1500 watt heaters to increase the temperature by 120° F (67° C) in only 12 hours.

MADE

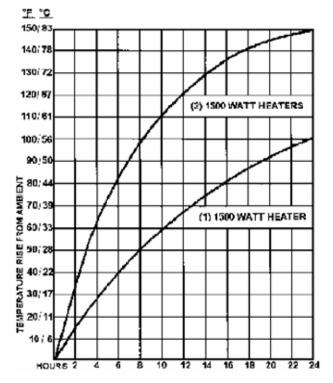
IN

USA

Caution: Drum contents may be hazardous. Some materials may become more hazardous when heated. Refer to the Material Safety Data Sheets for the material in your drums. It is the user's responsibility to take appropriate safety and protective measures. Morse heaters are NOT for use with flammables, and NOT for "explosion hazard" areas. Excessive heat may be harmful to some materials.

Increase in temperature: The graph assumes that ambient air temperature and drum initial temperature are the same. Graph is based on heater performance with a drum of water. Performance with other materials may differ.

Model #	Description	Thermostat	Fits Diameter
Heaters for your Steel Drum			
710-55-115	Heater for 55-gallon steel drum, 115V 1500W, 4" wide band	50° to 425° F	22.5" +/- 1"
710-55-230	Heater for 55-gallon steel drum, 230V 1500W, 4" wide band	$50^{\circ}$ to $425^{\circ}$ F	22.5" +/- 1"
710-30-115	Heater for 55-gallon steel drum, 115V 1000W, 4" wide band	$50^{\circ}$ to $425^{\circ}$ F	18.25" +/- 1"
710-30-230	Heater for 30-gallon steel drum, 115V 1000W, 4" wide band	$50^{\circ}$ to $425^{\circ}$ F	18.25" +/- 1"
710-15-115	Heater for 15-gallon steel drum, 115V 700W, 4" wide band	50° to 425° F	14" +/- 1"
Heaters for your Plastic Drum or Fiber Drum (can also be used on steel drum)			
711-55-115	Heater for 55-gallon plastic or fiber drum, 115V 300W, 4" wide band	50° to 160° F	22.5" +/- 1"
711-55-230	Heater for 55-gallon plastic or fiber drum, 230V 300W, 4" wide band	50° to 160° F	22.5" +/- 1"
711-30-115	Heater for 30-gallon plastic or fiber drum, 115V 250W, 4" wide band	50° to 160° F	18.25" +/- 1"
711-15-115	Heater for 15-gallon plastic or fiber drum, 115V 200W, 4" wide band	50° to 160° F	14" +/- 1"
Pail <i>PRO</i> <sup>™</sup> Heaters for your 5-Gallon Pail			
710-5-115	Heater for 5-gallon metal pail, 115V 550W, 4" wide band	50° to 425° F	11.25" +/- 1"
710-5-230	Heater for 5-gallon metal pail, 230V 550W, 4" wide band	50° to 425° F	11.25" +/- 1"
711-5-115	Heater for 5-gallon plastic pail, 115V 150W, 4" wide band	50° to 160° F	11.25" +/- 1"
711-5-230	Heater for 5-gallon plastic pail, 230V 150W, 4" wide band	50° to 160° F	11.25" +/- 1"



### Thermostat

Morse drum heaters for metal drums have an adjustable thermostat with a range of 50° to 425° F (10° to 218° C). Heaters for plastic and fiber drums have a  $50^{\circ}$  to  $160^{\circ}$ F ( $10^{\circ}$  to 71° C) thermostat. You can set the maximum temperature to automatically be maintained at the temperature you require.

Once attached to a drum and plugged in, the heater will continuously warm the drum temperature as high as the heater's thermostat setting. Then the thermostat will turn the heat off and on to maintain the temperature. The actual time it takes to reach the setting is a function of the necessary temperature rise and other factors such as the nature of the material, its specific heat, ambient air temperature, etc.

MORSE Mfg. Co., Inc. 727 West Manlius Street P.O. Box 518 Phone: (315) 437-8475 • Fax: (315) 437-1029 • Email: nicepeople@MORSEmfgco.com • Website: www.MORSEmfgco.com

East Syracuse, NY 13057-0518

Copyright 2008 - Morse Mfg. Co., Inc.

